Technisches Datenblatt

für Art.Nr. BW 5004

FLOJET - Mobile Wasserversorgung



V06/17



5000 Series Bottled Water System

FOR HOME AND COMMERCIAL APPLIANCES

Genuine Flojet bottled water system is ideal where portability is key

Pump recipe-quality water from commercial bottles to ensure better-tasting hot and cold beverages. The new 5000 Series Bottled Water System is designed to work with coffee/tea makers, refrigerator ice and water dispensers, espresso carts and portable sinks or any use requiring portable potable water.

The 5000 Series Bottled Water System is also designed for convenience. The pump automatically shuts off when the water source is depleted and restarts when water is restored. Its compact size supports easy mounting.

Features and Bene Its

- Illuminated On/Off Switch: Provides clear visibility in dark or hard-to-reach places
- Long-Life Motor: Ensures years of reliable operation
- Flojet Diaphragm Pump: Runs dry without damage, extending pump life
- Quick Connect Port: Speeds installation and replacement of suction and discharge tubing
- Quiet Operation: Minimizes noise
 pollution with noise-dampening
 rubber feet
- Thermal Overload Protection: Prevents overheating, protecting the pump and control box from damage



Technisches Datenblatt

für Art.Nr. BW 5004

FLOJET - Mobile Wasserversorgung



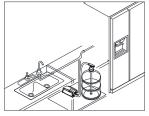
V06/17

5000 Series Bottled Water System

FOR HOME AND COMMERCIAL APPLIANCES

- In coffee shops around the world, genuine Flojet Bottled Water Systems deliver recipe-quality water for more than two million cups of coffee a day
- Proven electric diaphragm pump technology ensures operational excellence, with more than seven million units in service
- Flojet Bottled Water Systems protect the environment by eliminating water mers from refrigerator dispensing systems, keeping more than 300,000 mers a year out of land ms
- Flojet brands build on 40 years of operational excellence and applications expertise, with a broad range of solutions for the food and beverage industry

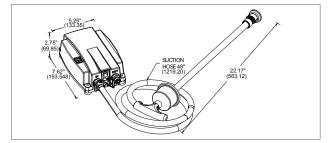
Applications



Coffee Maker Dispense

Refrigerator Dispense

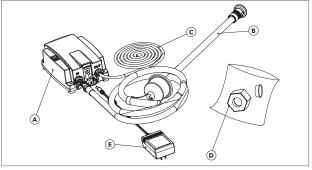
Dimensional Drawing



	SpeciEdations			
	Max Pressure	40 PSI (2.76 bar)		
	Dimensions	2.95"H x 5.12"W x 7.62"D (74.93 mm Hx 130.05 mm Wx 193.54 mm D)		
	Voltages	115 VAC, 230 VAC		
	Amp Draw	115 VAC, 0.4 amp max 230 VAC, 0.2 amp max		
	Cycles	50/60 Hz for AC models		
	Weight	4.5 lbs. (2.04 kg)		

Model Number	Voltage	Power adapter type	Certi
BW5000-000A	115 VAC	US Plug	
BW5002-000A	230 VAC	AU Plug	🖄 🔊
BW5003-000A	230 VAC	UK Plug	CENS
BW5004-000A	230 VAC	EU Plug	CE

Includes



- A. Main module with On/Off rocker switch
- B. Suction Wand and Hose Assembly
- C. Discharge Tube 20ft (6.1m) 1/4 in. (6.35mm) OD

D. Compression nut and sleeve

E. Wall power transformer *Available with US, EU, UK and AU plug conjuration. *All power adapters have 6 feet (182.9 cm) cable.